


# BRACKETS & ACCESSORIES

Brackets, Wall Boxes & Wiring Accessories












#### **METAL BRACKETS**


Connected Switchgear range of metal mounting brackets are made from sturdy metal stock to ensure they will not bend or flex when screw tension is applied. Designed to match our range of switch plates and socket outlets and universally.

#### RENDER BRACKETS




#### BP1

Sturdy 1mm Thickness 84mm Screw Hole Centres To Suit Slimline Product (LUNA, GEO, PLATINUM Series)



#### BP2

Sturdy 0.8mm Thickness 84mm Screw Hole Centres To Suit Slimline Product (LUNA, GEO, PLATINUM Series)



#### BP4

Sturdy 1.2mm Thickness 84mm Screw Hole Centres To Suit 4 Gang Outlet (PO410 & PO410-L)



#### **BPC**

Plastic Cover/Render Gauge 10mm Thickness To Suit Render Brackets BP1 & BP2

### **C-CLIP MOUNTING BRACKETS**



#### BWB1

Plasterboard
Sturdy 1mm Thickness
84mm Screw Hole Centres



#### BWB4

Plasterboard
Sturdy 1mm Thickness
84mm Screw Hole Centres
To Suit 4 Gang Outlet (PO410 & PO410-L)

#### STUD BRACKETS



#### BWB2

Horizontal
Sturdy 1mm Thickness
84mm Screw Hole Centres
Includes Nails



#### BWB2V

Vertical
Sturdy 1mm Thickness
84mm Screw Hole Centres
Includes Nails



#### BWB3

Horizontal/Vertical
Sturdy 1mm Thickness
84mm Screw Hole Centres



#### BWB3F

Horizontal/Vertical
Sturdy 1mm Thickness
84mm Screw Hole Centres



# [SPECIFICATIONS]

RENDER BRACKETS					
Product Code	Description	Configuration		, ,	Minimum Quantity
Code			Height	Width	Quarterty
BP1	Render Bracket 1mm	Horizontal/ Vertical	76	60	BOX OF 40
BP2	Render Bracket 0.8mm	Horizontal/ Vertical	75	60	BOX OF 40
BP4	Render Bracket 1.2mm for 4 Gang Outlet	Horizontal	170	60	SINGLE
BPC	Plastic Cover 10mm for Render Bracket	-	-	-	SINGLE

C-CLIP BRACKETS						
	Description	Configuration	Centre Ho	le Size (mm)		
Code			Height	Width	Quantity	
BWB1	C-Clip Wall Board Mounting Bracket	Horizontal	75	30	BOX OF 50	
BWB4	C-Clip Wall Board Mounting Bracket to Retrofit 4 Gang Outlet	Horizontal	170	65	SINGLE	

STUD BRACKETS					
Product Code	Description	Configuration		, ,	Minimum Quantity
			Height	Width	
BWB2	Stud Mounting Bracket with Nails	Horizontal	52	75	BOX OF 50
BWB2V	Stud Mounting Bracket with Nails	Vertical	52	75	BOX OF 25
BWB3	Stud Mounting Bracket	Horizontal/ Vertical	55	75	BOX OF 25
BWB3F	Stud Mounting Bracket FLAT	Horizontal/ Vertical	52	77	BOX OF 50

#### FIRE RATED WALL BOXES

Connected Switchgears' fire rated wall box is manufactured from sturdy zinc steel and incorporate sliding mounting clips to allow speedy and successful installation in wall surfaces up to 35mm thick. The WBR-FR1 is suitable for use when fire rated protection is required for dry wall surfaces. The 10mm intumescent material included provides adequately for a -/120/120 rating when installed in accordance with instructions. Screw centres are 84mm with rear conduit entry points in 20 and 25mm.

# [FEATURES]

- · Sliding Clips
- Fire Rated -/120/120
- · Knockouts for Easy Cable Access
- Suitable for Dry Wall Surfaces up to 35mm Thick
- · Available in Non-Fire Rated

# [TECHNICAL PARAMETERS]

- Acoustic Rating: STC50
- Testing Labratory: CSIRO
- Complies with: AS/NZS 1530

# [IMAGE]



# [SPECIFICATIONS]

Product Code	Description	_		Height (mm)	Cut Out Size (mm)
WBR-FR1	Fire Rated Metal Recessed Wall Box -/120/120 Sliding Clips	96	52	50	52 x 98



#### WEATHERPROOF WALL BOXES

The Connected Switchgear recessed socket outlet enclosure has been designed to achieve IP54 protection rating which will accomodate most outlet types. Available in impact resistant grey and UV stable material with a transparent lockable cover. It also features 84mm screw mounting centres.

# [FEATURES]

- Lockable Transparent Cover
- · UV Stable Material
- · 84mm Screw Mounting Centres
- Conduit Entries (3 x 20mm, 1 x 25mm)

# [TECHNICAL PARAMETERS]

- IP Protection: IP54
- Cut Out Size:
  11.4cm x 7.2cm x 4cm
- Overall Size:14cm x 8.4cm x 8cm

# [IMAGE]



# [WARRANTY]

Connected Switchgear recessed socket outlet enclosure comes with a trusted 5 Year In House Warranty. That means that you have peace of mind knowing that if a fault develops within a five year period, Connected Group Australia will cover the cost of replacing the product and it's installation.\*

\* See our website for full terms and conditions www.connectedswitchgear.com.au



#### **RECESSED WALL BOXES**

Connected Switchgear range of wall boxes are designed to match our range of switch plates and socket outlets and universally. Screw centres are 84mm. Fire rated version also available when required to fire rate dry wall surfaces. All wall boxes come with a 5 yr InHouse warranty.



#### **WBR**

Recessed Wall Box
High Impact Plastic with Serrated Edges
Masonry or Concrete Wall Surfaces
84mm Mounting Centres
Suitable for All Ranges



#### WBR-1

Recessed Wall Box
Sliding Clips
Sturdy Zinc Steel
Dry Wall Surfaces up to 35mm Thick
84mm Mounting Centres



## WBR-2

Recessed Wall Box
Swinging Clips
Sturdy Zinc Steel
Dry Wall Surfaces up to 35mm Thick
84mm Mounting Centres



#### WP-CBOX

IP54 Lockable Weatherproof Enclosure Transparent Lockable Cover 84mm Mounting Centres To Suit BASIX & BASIX S Series Conduit Entries (3 x 20mm, 1 x 25mm)



#### **SHROUD**

Insulating Shroud
Black Fire Retardant Nylon Material
To Suit BASIX & BASIX S Series

# [SPECIFICATIONS]

RECESSED WALL BOXES					
Product Code	Material	Length (mm)	Width (mm)	Height (mm)	Cut Out Size (mm)
SHROUD	PVC	94	54	51	72 x 45
WP-CBOX	POLYCARBONATE	140	84	80	114 x 72
WBR	PLASTIC	98	64	56	98 x 64

METAL WALL BOXES					
Product Code	Material	Length (mm)	Width (mm)	Height (mm)	Cut Out Size (mm)
WBR-1	ZINC STEEL	96	52	50	52 x 98
WBR-2	ZINC STEEL	96	54	47	55 x 95

# **SCREW CONNECTORS**



	SCREW CONNECTORS	
Product Cod	de Description	Minimum Quantity
SCS	Single 6mm² Cable 35amp	JAR OF 100
SCD	Double 6mm² Cable 35amp	JAR OF 50
SCD16	Double 2 x 16mm² Cable 63amp	BOX OF 25
SCD35	Double 2 x 35mm² Cable 80amp	BOX OF 10

# **CABLE CLIPS**



	CABLE CLIPS	
Product Code	Description	Minimum Quantity
CL15	Cable Clip 10mm 1C+E 2.5mm Flat	JAR OF 500
CL25	Cable Clip 12mm 2C+E 2.5mm Flat	JAR OF 500
CL40	Cable Clip 14mm 4C+E 2.5mm Flat	JAR OF 250



# **CONDUIT SADDLES**



	COND	UIT SADDLES	
Product Code	Description	Minimum Quan- tity	Material
SH16	Half Conduit Saddle 16mm	BOX OF 100	ZINC PLATED
SH20	Half Conduit Saddle 20mm	BOX OF 100	ZINC PLATED
SH25	Half Conduit Saddle 25mm	BOX OF 100	ZINC PLATED
SH32	Half Conduit Saddle 32mm	BOX OF 50	ZINC PLATED
SH40	Half Conduit Saddle 40mm	BOX OF 50	ZINC PLATED
SH50	Half Conduit Saddle 50mm	BOX OF 50	ZINC PLATED
SF16	Full Conduit Saddle 16mm	BOX OF 100	ZINC PLATED
SF20	Full Conduit Saddle 20mm	BOX OF 100	ZINC PLATED
SF25	Full Conduit Saddle 25mm	BOX OF 100	ZINC PLATED
SF32	Full Conduit Saddle 32mm	BOX OF 50	ZINC PLATED
SF40	Full Conduit Saddle 40mm	BOX OF 50	ZINC PLATED
SF50	Full Conduit Saddle 50mm	BOX OF 20	ZINC PLATED
SH20S	Half Conduit Saddle 20mm	JAR OF 100	316 STAINLESS STEEL
SH25S	Half Conduit Saddle 25mm	JAR OF 100	316 STAINLESS STEEL
SH32S	Half Conduit Saddle 32mm	JAR OF 60	316 STAINLESS STEEL
SF20S	Full Conduit Saddle 20mm	JAR OF 100	316 STAINLESS STEEL
SF25S	Full Conduit Saddle 25mm	JAR OF 100	316 STAINLESS STEEL
SF32S	Full Conduit Saddle 32mm	JAR OF 60	316 STAINLESS STEEL
SH20G	Half Conduit Saddle 20mm	BOX OF 50	HEAVY DUTY GALVANISED
SH25G	Half Conduit Saddle 25mm	BOX OF 50	HEAVY DUTY GALVANISED
SH32G	Half Conduit Saddle 32mm	BOX OF 50	HEAVY DUTY GALVANISED
SF20G	Full Conduit Saddle 20mm	BOX OF 50	HEAVY DUTY GALVANISED
SF25G	Full Conduit Saddle 25mm	BOX OF 50	HEAVY DUTY GALVANISED
SF32G	Full Conduit Saddle 32mm	BOX OF 50	HEAVY DUTY GALVANISED
SF40G	Full Conduit Saddle 40mm	BOX OF 50	HEAVY DUTY GALVANISED
SF50G	Full Conduit Saddle 50mm	BOX OF 20	HEAVY DUTY GALVANISED

# BRACKETS & ACCESSORIES

# [WARRANTY]

Connected Switchgear brackets, wall boxes, screw connectors and conduit saddles come with a trusted 5 Year In House Warranty. That means that you have peace of mind knowing that if a fault develops within a five year period, Connected Group Australia will cover the cost of replacing the product and it's installation.\*

\* See our website for full terms and conditions www.connectedswitchgear.com.au

